
VERSATILE PRECISION



8000 SERIES


PRECISION DIGITAL MULTIMETERS



THE VERSATILE PRECISION MULTIMETER

8000 SERIES





Model 8081

- 5 Ranges
- 1nV to 1050V
- 81/2 to 41/2 Digit resolution
- Maximum sensitivity: 1nV
- Reading rate 0.12s to 8s
- 0.9 ppm 24 hour st ability
- 4 ppm / year accuracy

Model 8071

- 5 Ranges
- 100nV to 1050V
- 71/2 to 41/2 Digit resolution
- Maximum sensitivity 100nV
- Reading rate 0.12s to 2s
- 2 ppm 24 hour st ability
- 9 ppm / year volt age

DC RESISTANCE

Model 8081

- 9 Ranges
- 10 nOhm to 1 T Ohm
- 8½ to 4½ Digit resolution
- 2 Wire and 4 Wire ohms
- Offset compensation
- Reading rate 0.12s to 8s
- 1 ppm 24 hour st ability
- 8 ppm / year accuracy

Model 8071

- 7 Ranges
- 10 uOhms to 10 MOhm
- 7½ to 4½ Digit resolution
- 2 Wire and 4 Wire ohms
- Offset compensation
- Reading rate 0.12s to 2s
- 2.3 ppm 24 hour st ability
- 20 ppm / year accuracy

AC VOLTAGE

Model 8081

- 5 Ranges
- 0.1uV to 1000V
- 6½ to 4½ Digit resolution
- 10Hz to 1MHz Bandwid th
- AC/DC Coupled Mode
- Analogue RMS converter
- 150 ppm / year accuracy

Model 8071

- 5 Ranges
- 1uV to 1000V
- 5½ to 4½ Digit resolution
- 10Hz to 100kHz Bandwid th
- Analogue RMS converter
- 500 ppm / year accuracy

Model 8081

- 11 Ranges
- 0.1pA to 30A
- 7½ to 4½ Digit resolution
- Max. sensitivity 0.1pA
- Reading rate 0.12s to 2s
- 5 ppm 24 hour st ability
- 7 ppm / year accuracy

Model 8071

- 6 Ranges
- 100pA to 30A
- 6½ to 4½ Digit resolution
- Max. sensitivity 100pA
- Reading rate 0.12s to 0.5s
- 14 ppm 24 hour st ability
- 25 ppm / year accuracy

AC CURRENT

Model 8081

- 7 Ranges
- 0.1nA to 30A
- 61/2 to 41/2 Digit resolution
- 10Hz to 10kHz bandwidth
- AC/DC Coupled Mode
- 200 ppm 24 hour st ability
- 300 ppm / year accuracy

Model 8071

- 7 Ranges
- 10nA to 30A
- 51/2 to 41/2 Digit resolution
- 10Hz to 10kHz bandwid th
- 300 ppm 24 hour st ability
- 800 ppm / year accuracy

FREQUENCY

- Frequency: 1Hz to 1MHz
- 7½ to 4½ Digit resolution
- 5 ppm accuracy

TEMPERATURE (8081)

- PRT & Thermocouple
- 8½ to 4½ Digit resolution
- 2 Wire and 4 W ire modes
- ITS 90 Linearisation
- Co efficient Linearisation

PRESSURE (8081)

- 25 pressure modules
- 25mBar to 100Bar
- 0.04% best accuracy






Transmille has been at the forefront of innovative precision metrology products and software for over a decade. Our extensive range provides state of the art, cost effective calibration solutions from precision laboratory instrumentation to production line test systems.



Internationally, our products are found in all areas of industry, military, aerospace, oil and gas, national laboratories as well as advanced production automated test equipment (ATE) stations, providing reliable, accurate calibration. The technical innovation and commercial success of our products has recently resulted in a coveted Queen's Award for Innovation - a testament to our position as a major force in metrology.



The 8000 series DMM represents another major breakthrough in measurement technology, leaping ahead of older designs by using the latest in ultra powerful digital processors. A single processor can now out-perform a complete processor board from a decade ago. Metrologists recognise the benefits of processing power when it comes to data processing and making corrections, improving accuracy, repeatability and reducing complexity of making a measurement.



Microprocessors used in handling data to perform gain and offset correction first appeared over two decades ago - the 8000 Series updates this technology for the next generation of precision measurement systems to bring you the latest in cost-effective, reliable, easy to use high performance instrumentation.

Automation has always been at the centre of our developments. Transmille have pioneered software to be used by technicians, with no programming skills, yet still includes many advanced features for uncertainty calculations, closed loop calibrations etc. ProCal software developed by Transmille provides a complete software solution for the calibration laboratory, and can be translated into any language. A wide cross-section of equipment from many manufacturers is supported, as well as Transmille calibrators and DMMs.



Traceability of our products to National Standards is from our in house UKAS accredited ISO17025 laboratory (0324), where we maintain some of the best reference standards available. All products can be supplied with a UKAS certificate with low uncertainties calculated for 95% uncertainty.





Please contact your local Transmille representative for more information or visit: www.transmillecalibration.com



THE VERSATILE PRECISION MULTIMETER

8000 SERIES

THE COMPLETE MEASUREMENT SOLUTION

The 8000 series Digital Multimeter provides outstanding accuracy and linearity measurement performance together with ease of use.

The heart of any precision instrument is its analogue design; the experience and knowledge gained by Transmille over 10 years in the development of its 3000 series precision multiproduct cal brators, its innovation and commitment to quality have all been directed towards the design of the 8000 series DMM.

The choice of components is critical in the design - the 8000 series using precision foil resistors, with temperature coefficients less than 0.3ppm / °C, the latest in analogue chopper stabilised op-amps and low leakage switches. A temperature stabilised Zener reference chip provides better than 1ppm stability / year.

Circuit design at this level is critical, and every effect from thermal EMFs to leakage must be eliminated if 8.5 digit performance is to be achieved. To complement the analogue design the 8000 series DMM digital design is also state of the art. The 8000 Series DMM utilises multi-processor design, making full use of today's low cost digital processing power.

Low-level processors provide the measurement ranging and A to D control duties, while a 32 bit high performance processor handles data management. Circuitry, which would have just a few years ago taken up complete circuit boards, is now available on a single chip, improving reliability, reducing power and also cost, whilst at the same time improving performance.

By bringing together the latest technology in both analogue and digital design Transmille have significantly reduced the parts count and the complexity of an 8.5 digit DMM, achieving unrivaled performance and a breakthough price / performance balance to meet the requirements of a wider range of users.



The 8000 Series DMM complements the 3000 Series range of multi product calibrators, 3200 electrical test equipment calibrator and the 3000 Precision range of reference standards. This comprehensive range of Queen's award winning instrumentation combined with the ProCal calibration software provides a complete solution for the modern calibration laboratory.



PROCAL REFERENCE SUPPORT : AUTOMATE CALIBRATION USING PROCAL SOFTWARE







- 8081 81/2 DIGIT 4 PPM & 8071 71/2 DIGIT 9 PPM MODELS
- AC / DC VOLTAGE TO 1kV
- AC / DC CURRENT TO 30A AS STANDARD
- RESISTANCE MEASUREMENT FROM 0.1uOhms TO 1TOhms (8081)
- FREQUENCY MEASUREMENT 10Hz TO 1MHz



MODEL 8081

- DEDICATED ELECTROMETER FUNCTIONALITY AS STANDARD
- PROGRAMMABLE OUTPUT TO 300V
- 10nA to 100uA CURRENT RANGES
- SCREENED BNC INPUT/OUTPUT CONNECTIONS FOR LOW NOISE
- EXTREMELY LOW INPUT IMPEDANCE



MODEL 8081

- PRT -200°C to 660°C : 2 & 4 WIRE
- ITS90 CO-EFFICIENT AND CALLENDAR VAN DUSEN LINEARISATION
- BUILT-IN 2 PROBE MEASUREMENT (10 CHANNEL SCANNER OPTION)
- SIMULTANEOUS TEMPERATURE AND RESISTANCE DISPLAY MODE
- THERMOCOUPLE MEASUREMENT: 8 TYPES



MODEL 8081

- DEDICATED PRESSURE MODULE INTERFACE
- RANGE OF 25 PRESSURE MODULES 25mBar to 100Bar
- DISPLAYS MEASUREMENTS DIRECTLY IN PRESSURE UNITS
- HAND PRESSURE PUMP OPTION
- MULTIPLE UNITS: BAR, PSI, PASCALS ETC.



SOLUTIONS IN CALIBRATION

7

8000 SERIES MULTIMETER

DESIGNED FOR THE WORKING METROLOGY ENVIRONMENT





KEY FEATURES

RELIABILITY & COST OF OWNERSHIP

The single board construction and use of the latest in low power digital processing has allowed Transmille to significantly reduce the component count, providing an inherent increase in reliability over older, more complex designs. Lower power means lower operating temperatures, allowing the 8000 Series to be used without the need for fan assisted cooling, creating a low noise energy efficient product. Cost of ownership is reduced by higher product reliability and lower initial capital costs.



FAST WARM UP PERIOD

sing the latest in precision references, the 8000 series warm up period is reduced to enable accurate, stable readings quicker than has previously been possible. This expands the role of the 8000 Series beyond the laboratory environment to allow on-site use.



COVERS ON CALIBRATION

Covers on calibration provides easier, faster and more accurate calibration by minimising thermal changes associated with removing covers. Calibration can be easily performed either from the front panel using a password protected calibration menu or via interface control for closed loop calibration.



COMPREHENSIVE SELF TEST FUNCTION

A comprehensive self test function and calibration status check includes testing the digital signal processing circuitry, the analogue circuitry and the interface including displays and keyboard. The internal temperature level is continuously checked as part of the performance monitoring system.



DUAL DISPLAY

A clear, bright and familiar presentation of measurements and settings using dual fluorescent display technology - ideal for reading from a distance. Configuration and settings information is clearly shown on the dedicated status display.



DIRECT NULL FUNCTION

For instant response when performing measurements, the null function can be accessed using a dedicated key at any time - a minor, but important interface consideration. Independent null offsets are stored for the front and rear terminals allowing more accurate ratio measurements to be made.



INTEGRATED MENU DIAL

A unique control method brings simplicity of use to the 8000 Series multimeter Menu items can be quickly and easily scrolled through and selected without complex keypresses or sequences.



MULTIPLE INTERFACES BUIL T-IN AS STANDARD

The 8000 series incorporates interfaces to support any installation, with built-in S232, SB, PB and LA. Ethernet ports as standard. The SCP command protocol is supported using these interfaces.





INTERNATIONAL LANGUAGE SUPPORT

Designed from the outset for the international metrology community, the 8000 series has built-in multi language menu support. This includes the ability to switch between .' decimal point and ,' comma decimal separators.



BUILT-IN TERMINAL INDICATORS

The 8000 series incorporates LED indication of the active terminals, minimising the learning curve for new operators and further enhancing the user interface.



8000 SERIES MULTIMETER

ADVANCED MATHEMATICAL FUNCTIONS

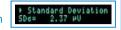


MATHEMATICAL FUNCTIONS:: EXPANDED CAPABILITIES

The 8000 series features a comprehensive set of math computational functions designed to aid the metrologist for enhanced measurement capabilities, data analysis and scaling.

STANDARD DEVIATION

The 8000 series can calculate and display the standard deviation for measurements made between the selected filter time period. This is useful in the metrology environment to identify underlying noise in measurements.



UNCERTAINTY (OF MEASUREMENT)

Performs uncertainty calculation as per the uide to ncertainty

Measurement M for k 2 5 - calculation using contributions below

Imported Uncertainty: Constant stored in memory set during calibration **Instrument specification**: Constant stored in memory set during calibration **Resolution of measurement**: Determined by 8000 series resolution settings



Noise/Flicker: Calculated value determined during measurement

The imported uncertainty and instrument specification constants can be edited using software supplied with the 8081 multimeter

POWER DISSIPATION (RESISTANCE RANGES)

The 8000 series calculates and displays power dissipation when in resistance measurement mode.



dB AND dBm CALCULATIONS

dBm measurement calculates the power using a user entered resistance value referenced to 1m $\,$. dB measurement is the difference between the signal and a stored relative value.



MEASUREMENT SCALING

Measurements can be scaled by entering constants into an M $\,$ C formula. This allows measurements from transducers and other external devices to be scaled to appropriate units.



PROGRAMMABLE DIGITAL FIL TER

A programmable digital filter allows the user to set the time period over which readings are averaged up to s. Alternatively a dynamic filter mode can be selected which automatically increases/decreases filter time based on reading stability.



MINIMUM / MAXIMUM

Minimum / maximum readings are store in memory for use in monitoring factors such as drift of a source over a period of time. These values can be selected for display along side the main reading value at any time.



RATIO

eferences can be connected to the rear panel terminals and compared against an 'unknown' connected to the front panel terminals. The value of the reference is entered into memory and an auto scan mode will then compare the reference to the 'unknown' displaying a calculated value for the unknown - ideal for standard resistor comparison using the 8000 series as a transfer standard.



DYNAMIC ACCURACY DISPLAY

The 8000 series can dynamically perform a calculation to display the accuracy of the measurement as of range Floor. This spot-point calculation is based on data stored in memory and can be configured to meet user requirements



8000 SERIES MULTIMETER: IN DEPTH

ADVANCED MEASUREMENT CAPABILITIES USING MODERN TECHNIQUES



RESOLUTION / MEASUREMENT SPEED

Wide range resolution from 4 digits to 8 digits can easily be set depending on the measurement accuracy and speed required mode.

Mode	Reading Time
4 Digit	0.12s
5 Digit	0.25s
6 Digit	0.5s
7 Digit	2s
8 Digit	8s

INPUT AMPLIFIER

A carefully designed input stage incorporates input protection using a low noise chopper amplifier to provide input impedance above 10GOhms. This allows direct measurement of standard cells, and avoids any errors due to loading on ranges below 10V. Higher ranges use a specially matched 10MOhm divider network.

NOISE, THERMAL EMF AND SENSITIVITY

The zero stability of the 8000 series is better than 200nV over a 48 hour period. The Input terminals are low thermal gold plated copper and the low power design keeps self heating and internal thermal gradients to a minimum, permitting full use of the 1nV resolution.

RC INPUT IMPEDANCE

The 8000 series is unique in offering high input impedance (>10MOhms) on voltage ranges up to 10V. This allows AC current to be measured using AC/DC standard resistors (Wilkinson) without loading effects.

PROGRAMMABLE FRONT / REAR INPUTS

The ability to auto scan between the front / rear inputs extends the capabilities of the 8000 series. Techniques including reference ratio comparison and measurement of PRT probes. Inputs can be remotely switched and are isolated with independent zero correction.

FREQUENCY MERSUREMENT WITH SPOT FREQUENCY CALIBRATION

The frequency of the input signal is automatically measured and can be displayed on the dual line display. The frequency measurement is also used to calculate the calibration constant from the digitally stored frequency compensation factors.

VERSATILE RESISTANCE FUNCTIONS

2 and 4 wire ohms measurement modes are available with offset compensation to remove errors from thermal emfs in lead and connections. Low current mode can also be selected for measurement where self heating may be a problem, for example when measuring an SPRT probe, where the measurement current can be set to 1mA, giving a 10uW power dissipation. The power dissipation in the resistor being measured can be easily displayed on the configuration display.

SENSITIVITY & RANGE

Resistance measurement covers a range from micro Ohms to Tera Ohms. The 8081 is the only DMM to meet this challenge, capable of measuring from 1uOhm on the 10hm range to 1TOhm, see electrometer function for more details.

CURRENT TO 30A AS STANDARD

Full range AC/DC current up to 30Amps allows calibration of multi product calibrators, high current sources etc. without the need for separate shunts. The special low T/C foil shunt uses the aluminium case as a heat sink by using the large heat capacity of the case the heat is well dissipated, leaving the performance of other ranges unaffected.

LINE ISOLATION AND GUARDING

To eliminate capacitive coupling to line which cause errors and noise on floating measurements, the 8000 series use an innovative power supply design incorporating dual transformers, allowing low noise measurements to be made without any special guarding. A guard connection allows screening of the analogue section, which can also be switched to measurement ground.

OVERLOAD PROTECTION

The 8000 series is fully protected against accidental damage on all ranges. Up to 1000V AC/DC can be applied to any voltage range and current ranges are protected by fuses.

LINE FREQUENCY MEASUREMENT LOCK

The 8000 Series measurement cycle is phase locked to the line frequency for optimum interference rejection.

ELECTROMETER

MERSURE TO 1TOhm WITH PROGRAMMABLE VOLTAGE TO 300V



PRECISION HIGH RESISTANCE MERSUREMENT

Precision high resistance measurement with programmable high voltage testing makes measuring high value resistance simple.



Precision programmable voltage output to 300V in 50V steps. This provides high voltage for lower noise measurements as well as support for resistor with lower voltage ratings.



The 8081 provides a low noise, high resistance measurement capability via a dedicated screened BNC input. A multi pole, low pass filter removes significant line noise for the ultimate in precision.



PRECISION LOW CURRENT (pA) MERSUREMENT

The 8081 also provides dedicated ranges for precision low current measurement to pA levels.





HIGH OHMS & pA

The 8081 provides a true electrometer function, making the 8081 even better value for the metrologist wanting to measure low currents and high value resistance.

Evaluation of leakage and semiconductor measurements can also be made using this function. Screened BNC input for the current ranges 10nA to 100uA is provided, which is essential when working with low currents to minimise noise and pickup from the measurement leads.

The input has almost zero input impedance, avoiding errors caused when attempting to measure low currents with high value shunts. Many DMM's have input impedances up to several hundred kOhms, which will give errors due to compliance voltage limitations of the current source being measured.





PRECISION TEMPERATURE

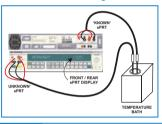
PRECISION TEMPERATURE MEASUREMENT WITH ITS 0 LINEARISATION



PRECISION PRT MEASUREMENT

The 8081 DMM has been designed from the outset for precision temperature measurement of P Ts and thermocouples. t is ideally suited for use in a precision temperature system. Supporting 25 and 100 hm P Ts. with linearisation to both TS- 0 co-efficients and Callendar van Dusen EC 10

Built-in support for dual probe configuration, with automated front / rear terminal switching and co-efficient data storage functions





The 8500 low thermal scanner expands capabilities to provide up to 10 channels for multiple P T measurements.



THERMOCOUPLE MEASUREMENT

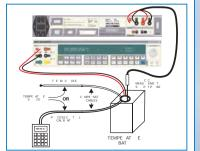
The 8000 series provides an easy to use accurate method for the calibration of thermocouples and thermocouple simulation / process control calibrators with thermocouple output. Direct temperature display for 8 types of thermocouple types are supported over a wide temperature range. The sensitive low noise / drift input of the 8000 series makes it ideal for measuring the low u output voltages from thermocouples TC.

niquely to the 8000 series the cold junction compensation temperature C C can be accurately measured using an external PT100 probe connected to the 8000 series rear panel inputs. The C C temperature is often the most significant source of uncertainty when calibrating thermocouple sources.

sing the 8000 series dual measurement function to measure both the TC voltage and the temperature of the C C point greatly reduces this uncertainty. This method is also preferred by accreditation bodies as it provides traceability on both the voltage and C C measurement, whilst simplifying these types of measurements, greatly reducing time to calibrate thermocouple sources.

The 8500 low thermal scanner expands capabilities to provide up to 10 channels for multiple thermocouple measurements.





PRESSURE • PRECISION SHUNT MEASUREMENT

PRESSURE MEASUREMENT TO 00 Bar • PRECISE SHUNT MEASUREMENT



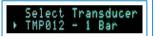
PRESSURE MEASUREMENT

The 8000 Series multimeters support pressure measurement using a range of pressure modules, which connect to the dedicated pressure module interface on the rear panel of the multimeter. The pressure modules cover the range from 25mBar to 100 Bar - a 5 PS differential module and a 1Bar vacuum module are also available. A hand pressure / vacuum pump is available as an option to generate pneumatic pressure up to OBar and vacuum down to -0. 5Bar.







Built-in support for Transmille pressure modules, with a wide range of units supported Bar, PS, Pascals etc.



HIGH CURRENT SHUNT MEASUREMENT

To save time and reduce errors when calibrating high current, low resistance shunts the 8081 has a unique function, where both the current being passed through the shunt and the voltage drop across it are both automatically measured. The measurement display shows the calculated value of resistance for the shunt, and the status display showing both the measured voltage and current. This greatly simplifies the calibration of high current shunts at currents up to 30Amps avoiding lead changing.





Dedicated shunt measurement function simplifies high current shunt measurement.

▶ Shunt Measurement Dual Input U/30A

8081 CONDENSED SPECIFICATIONS

For extended specifications visit www.transmilleccalibration.com or contact your local representative



7 5 Digits to 4 5 Digits 1Hz to 1MHz

PRT 200°C to 660°C

8 5 Digits to 4 5 Digits

Range 180°C to 750°C 140°C to 1340°C 250°C to 400°C 50°C to 1700°C 50°C to 1700°C 100°C to 1820°C 270°C to 1300°C 0°C to 800°C

2 Wire / 4 Wire ITS 90 Temperature Scale Programmable Current

25mBar to 100Bar Add on pressure modules

0 04%

5ppm ± 2 Digits

0° to 360°

Frequency 1Hz to 1MHz Signal Amplitude Range Resolution

Frequency Range Accuracy (1 Year)

Sample Interval

Resolution

Pressure

Accuracy (1 Year)

Modes

Phase (V to Current) External 10MHz reference input also available

Temperature (PRT)

Temperature (TC) Type

DC Voltage:	UNCERTAINTY Relative to Ca ibration Standards			
RANGE	FULL SCALE	RESOLUTION	I/P IMPEDANCE	1 YEAR
				± ppm Reading + Range
100mV	120,000,000	1nV	> 10GOhms	48 + 17
1V	1 200,000,00	10nV	> 10GOhms	39 + 06
10V	12 000,000,0	100nV	> 10GOhms	39 + 06
100V	120 000,000	1uV	10MOhms, 1%	58 + 08
1000V	1 050,000,00	10uV	10MOhms, 1%	58 + 12

DC Current	: 0.01pA to 30	A in 11 Range	es	UNCE Relative to Ca	RTA ibrat	AINTY ion Standards
RANGE	FULL SCALE	RESOLUTION	I/P IMPEDANCE	1	YEA	ıR
				± ppm Rea	ading	g + Range
10nA	12,000,00	0 01pA	Virtual Ground	5000	+	80
100nA	120 000,0	0 1pA	Virtual Ground	1800	+	34
1uA	1 200,000	1pA	Virtual Ground	200	+	17
10uA	12 000,00	10pA	Virtual Ground	30	+	10
100uA	120 000,00	10pA	1 Ohm	7	+	4
1mA	1 200,000,0	100pA	1 Ohm	7	+	4
10mA	12 000,000	1nA	1 Ohm	9	+	4
100mA	120 000,00	10nA	1 Ohm	30	+	6
1A	1 200,000,0	100nA	0 2 Ohms	150	+	13
10A	12 000,000	1uA	10mOhms	360	+	35
30A	30 500,00	10uA	10mOhms	490	+	145

Resistance	0.01uOhm to	1 TOhm in 1	Ranges	UNCERTAINTY Relative to Ca ibration Standards
RANGE	FULL SCALE	RESOLUTION	CURRENT RANGE	1 YEAR
				± ppm Reading + Range
1 Ohm	1 200,000,00	0 01 uOhm	100mA	150 + 60
10 Ohm	12 000,000,0	0 1 uOhm	10mA	100 + 30
100 Ohm *	120 000,000	1 uOhm	10mA *	90 + 10
1 kOhm *	1 200,000,00	10 uOhm	10mA *	80 + 08
10 kOhm *	12 000,000,0	100 uOhm	1mA *	95 + 08
100 kOhm	120 000,000	1 mOhm	100uA	100 + 08
1 MOhm	1 200,000,00	10 mOhm	10uA	110 + 20
10 MOhm	12 000,000,0	100 mOhm	1uA	150 + 80

^{*} Low Current Measurement Mode Available

RESISTANCE RANGE (Test Voltage)	CURRENT MEASUREMENT RANGE	TEST VOLTAGE RESOLUTION	ACCURACY / RESOLUTION
5 MOhm (50V) to 300 MOhms (300V) 50 MOhms (50V) to 3 GOhms (300V) 500 MOhms (50V) to 30 GOhms (300V)	10uA 1uA 100nA	50V 50V 50V	From 30ppm / 7 5 Digit resolution dependent on current range in use*
5 GOhms (50V) to 1 TOhm (300V)	10nA	50V	on current range in use

See extended specifications for full details

Electrometer range 5 MOhm to 1 TOhm Measurement test voltage 50V to 300V (50V Steps)
Accuracy and ranges are dependent upon the current range and measurement vo tage in use

AC Voltage 0.1uV to	o 1050V in 5 Ranges				UNCERTAINTY Relative to Calibration Standards
RANGE	FULL SCALE	RESOLUTION	I/P IMPEDANCE	FREQUENCY	1 YEAR
					± % Reading + Range
100mV	105 000,0	0 1uV	>1 GOhm / 90pF	10Hz to 40Hz 40Hz to 200Hz 200Hz to 2kHz 2kHz to 20kHz 20kHz to 100kHz	0 05 + 0 015 0 021 + 0 009 0 017 + 0 008 0 025 + 0 010 0 06 + 0 050
1V 10V	1 050,000 10 500,00	1uV 10uV	>1 GOhm / 90pF >1 GOhm / 90pF	10Hz to 40Hz 40Hz to 200Hz 200Hz to 2kHz 2kHz to 20kHz 20kHz to 100kHz 100kHz to 1MHz*	0 04 + 0 015 0 019 + 0 006 0 015 + 0 006 0 025 + 0 010 0 06 + 0 050 1 + 2 5
100V 1000V	105 000,0 1050 000	100uV 1mV	1 MOhm / 130pF 1 MOhm / 130pF	10Hz to 40Hz 40Hz to 200Hz 200Hz to 2kHz 2kHz to 20kHz 20kHz to 50kHz	0 05 + 0 015 0 02 + 0 009 0 018 + 0 007 0 03 + 0 010 0 08 + 0 050

^{* 1}V Range to 1MHz : 10V Range to 200kHz

AC Current 0.1nA t	UNCERTAINTY Relative to Calibration Standards				
RANGE	FULL SCALE	RESOLUTION	I/P IMPEDANCE	FREQUENCY	1 YEAR
					± % Reading + Range
100uA	105 000,0	0 1nA	10 kOhms	10Hz to 40Hz	0 05 + 0 015
1mA	1 050,000	1nA	1 kOhm	40Hz to 1kHz	0 03 + 0 012
10mA	10 500,00	10nA	100 Ohms	1kHz to 10kHz	0 07 + 0 03
100mA	105 000,0	100nA	10 Ohms		
1A	1 050,000	1uA	0 5 Ohms	10Hz to 40Hz	0 06 + 0 02
				40Hz to 1kHz	0 04 + 0 015
				1kHz to 10kHz	0 07 + 0 05
10A	10 500,00	10uA	10 mOhms	10Hz to 40Hz	0 08 + 0 04
30A	30 500.0	100uA	10 mOhms	40Hz to 1kHz	0 07 + 0 03

8071 CONDENSED SPECIFICATIONS

For extended specifications visit www.transmille.com or contact your local representative



DC Voltage: 10nV	UNC Relative to C					
RANGE	FULL SCALE	RESOLUTION	I/P MPEDANCE	1	YEA	R
				± ppm Re	ading	+ Rang
100mV	120,000,00	10nV	> 10 GOhms	12	+	4 0
1V	1 200,000,0	100nV	> 10 GOhms	9	+	14
10V	12 000,000	1uV	> 10 GOhms	9	+	14
100V	120 000,00	10uV	10 MOhms, 1%	14	+	18
1000V	1 050,000,0	100uV	10 MOhms, 1%	14	+	28

OC Current: 100p	UNCE Relative to Ca	RTA Il brati	INTY on Standards			
RANGE	FULL SCALE	RESOLUTION	I/P MPEDANCE	1	YEA	R
				± ppm Re	ading	g + Range
100uA	120,000,0	100pA	1 Ohm	25	+	14
1mA	1 200,000	1nA	1 Ohm	25	+	14
10mA	12 000,00	10nA	1 Ohm	35	+	14
100mA	120,000,0	100nA	1 Ohm	110	+	22
1A	1 200,000	1uA	0 2 Ohm	550	+	45
10A	10 500,00	10uA	10 mOhms	1500	+	120
30A	30 500,0	100uA	10 mOhms	2000	+	500

Resistance : 1uO	Resistance : 1uOhm to10 MOhm in 7 Ranges						
RANGE	FULL SCALE	RESOLUTION	I/P MPEDANCE	1	YEA	R	
				± ppm Re	eading	g + Range	
10 Ohm	12 000,000	1 uOhm	10mA	30	+	8	
100 Ohm	120 000,00	10 uOhm	10mA	25	+	3	
1 kOhm	1 200,000,0	100 uOhm	10mA	20	+	2	
10 kOhm	12 000,000	1 mOhm	1mA	25	+	2	
100 kOhm	120 000,00	10 mOhm	100uA	30	+	2	
1 MOhm	1 200,000,0	100 mOhm	10uA	35	+	5	
10 MOhm	12 000,000	1 Ohm	1uA	48	+	20	

AC Voltage	AC Voltage 1uV to 1050 Volts in 5 Ranges						
RANGE	FULL SCALE	RESOLUTION	I/P IMPEDANCE	FREQUENCY	1 YEAR		
					± % Reading + Range		
100mV	105 000	1uV	>1 GOhm / 90pF	10Hz to 40Hz	020 + 008		
				40Hz to 200Hz	0 08 + 0 05		
				200Hz to 2kHz	0 07 + 0 04		
				2kHz to 20kHz	0 10 + 0 05		
				20kHz to 100kHz	0 30 + 0 20		
1V	1 050,00	10uV	>1 GOhm / 90pF	10Hz to 40Hz	0 18 + 0 08		
10V	10 500,0	100uV	>1 GOhm / 90pF	40Hz to 200Hz	0 07 + 0 05		
			·	200Hz to 2kHz	0 05 + 0 03		
				2kHz to 20kHz	0 10 + 0 05		
				20kHz to 100kHz	0 30 + 0 20		
100V	105 000	1mV	1 MOhm / 130pF	10Hz to 40Hz	0 18 + 0 09		
1000V	1050 00	10mV	1 MOhm / 130pF	40Hz to 200Hz	0 08 + 0 06		
			·	200Hz to 2kHz	0 06 + 0 03		
				2kHz to 20kHz	0 10 + 0 05		

AC Current	C Current 1nA to 30A in 5 Ranges							
RANGE	FULL SCALE	RESOLUTION	I/P IMPEDANCE	FREQUENCY	1 YEAR			
					± % Reading + Range			
100uA 1mA	105 000 1 050,00	1nA 10nA	10 kOhms 1 kOhm	10Hz to 40Hz 40Hz to 1kHz	0 13 + 0 04 0 08 + 0 03			
10mA 100mA	10 500,0 105 000	100nA 1uA	100 Ohms 10 Ohms	1kHz to 10kHz	0 30 + 0 09			
1A	1 050,00	10uA	0 5 Ohms	10Hz to 40Hz 40Hz to 1kHz 1kHz to 10kHz	0 20 + 0 06 0 10 + 0 05 0 30 + 0 15			
10A 30A	10 500,0 30 500	100uA 1mA	10 mOhms 10 mOhms	10Hz to 40Hz 40Hz to 1kHz	0 30 + 0 10 0 40 + 0 10			

Uncertainties relative to calibration standards TCal ± 1°C Confidence Level 95% 1 Year accuracy Due to continuous development specifications may be subject to change

Power Voltage 110V / 230V : 50/ 60Hz ENERAL 30 Watts Consumption

Temperature			
Operating Storage	0.5°C to 40°C -5° to 60°C		

	Humidity	(non-co
	Operating	<90%

Warranty

Dimensions

100mm

450mm

Height

Width

ı	riumuity (non-condensing)		
	Operating Storage	<90% <90%	

Length

Weight 6kg

440mm

Warma Ha Banka d
Warm Up Period
611
3 Hours from power up

RS232 • USB • LAN • GPIB

Interfaces

Display Type


Dual Vacuum Fluores	scent
---------------------	-------

1 Year					
3 year	extended	care	plan	availab	le

For extended specifications contact your local representative or visit www.transmillecalibration.com

BNC Screened Inputs

10 C ANNEL LO T ERMAL SCANNER OPTION



Automation of measurements with the addition of the 10-channel scanner greatly increases the versatility of the 8000 series. and allows a complete measurement system to be easily realised. The scanner together with the Pro raph software for PC makes an ideal combination for evaluating stability of measurements.

Each channel provides very low thermal terminal switching making it ideal for wire resistance measurements in resistance thermometry and for resistance comparisons.

The use of mm terminals make connecting the scanner to T's easy, allowing the measurement system to be quickly reconfigured. ith the output from the scanner located on the rear panel connections can be routed efficiently to the rear panel terminals of the 8000 series DMM providing a neat and simple cabling solution.

Applications include scanning of both electronic and standard reference cells, standard resistance comparisons measurements and P T probe measurements. Special care has taken in the scanner designed to minimi e thermal generated EMF voltages. By reducing internal self heating to almost ero by using a very low power circuit, even the power supply is external, using latching relays which only need a single pulse of power to set and using gold plated de-oxygenated copper terminals thermal voltages have been reduced to less than 150n

Control is from the Serial S232 interface or via the front panel control buttons. LED indicator shows the selected channel. The internal firmware ensures that two channels can never be selected at the same and that the switching is break before make.

SPECI ICATIONS

umber of channels

Switchina Contact elvin switching 2 oltage 2 Current

Maximum oltage 200 Maximum Current

Connection Front panel inputs mm terminal low thermal gold on copper

Thermal EMF Typically less than 80n Switch esistance Less than 0.2 ohms

elay Type Latching

nterface Serial S232 or LA Ethernet

Built-In Measurement Parameters

nternal Temperature 5°C to 35°C Accuracy 0.1°C umidity 10 to 0 Accuracy 5 200 to 2 0 AC 50 Mains oltage

PROCAL MULTI DISCIPLINE CALIBRATION SO T ARE

- > UNIVERSAL CALIBRATION SOFTWARE
- **FAST PROCEDURE CREATION PROCEDURE WIZARDS**
- > CREATE & PRINT CERTIFICATES ON PLAIN PAPER
- M3003 / GUM UNCERTAINTIES
- **SUPPORTS CRYSTAL REPORTS**
- > CALIBRATION PRICING SUPPORT











MANAGEMENT

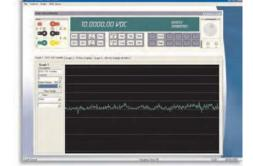
PROGRAP MEASUREMENT ANALYSIS SO T ARE

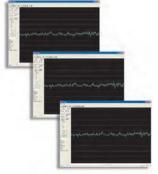
- > BUILT-IN DMM VIRTUAL FRONT PANEL
- **SCANNER CONTROL CONFIGURATION BUILT-IN**
- **DATA ANALYSIS / TREND ANALYSIS**
- SIMULTANEOUS GRAPHICAL DISPLAY OF UP TO 10 CHANNELS
- DATA EXPORT FOR USE WITH MICROSOFT EXCEL
- **IDEAL FOR TREND ANALYSIS**













TRANSMILLE:: THE CALIBRATION SPECIALISTS



SOLUTIONS IN CALIBRATION Transmille has over a decade's experience in calibration and instrumentation design manufacture. ur products are in use throughout the world in both commercial and military laboratories, service centers and production facilities. ur reputation for innovation, reliability value is second to none with complete solutions including instrumentation, software, support training.



AS calibration is available for all Transmille products as a optional service.

032

7	
SOF	
$\overline{\alpha}$	
Ā	
Д	
=	
\mathcal{C}	
Z	
O	
C	
Ž	

FUNCTION		MODEL	
	8081	8071	
AC / DC VOLTAGE	X	X	
DC CURRENT (0.01pA to 30A) / AC CURRENT (0.1nA to 30A)	X		
DC CURRENT (100pA to 30A) / AC CURRENT (1nA to 30A)		X	
RESISTANCE (0.01uOhm to 1 TOhm)	X		
RESISTANCE (1 uOhm to 10 MOhm)		X	
FREQUENCY (1Hz to 1MHz)	X	X	
TEMPERATURE (PRT / THERMOCOUPLE)	X		
PRESSURE MEASUREMENT	X		
HIGH CURRENT SHUNT MEASUREMENT	X		

GENERA

DIMENSIONS WEIGHT 6kg

POWER INTERFACES

OPERATING TEMPERATURE

STORAGE TEMPERATURE

WARRANTY

Width 45cm: Length 44cm: Height 10cm

110 / 230V: 50/60Hz: 30W

RS232 • GPIB • USB • LAN

0.5°C to 50°C -5°C to 60°C

1 Year: 3 Year Extended Care Plan Available

DETAILS ORDER **MODEL 8081** 81/2 DIGIT PRECISION MULTIMETER (4PPM) CAL8081 **UKAS CALIBRATION CERTIFICATE** 71/2 DIGIT PRECISION MULTIMETER (9PPM) **MODEL 8071 UKAS CALIBRATION CERTIFICATE** CAI 8071 **MODEL 8500** 10 CHANNEL LOW THERMAL SCANNER

8081DC / 8071DC DC ONLY OPTION (OTHER USER SPECIFIED METERS AVAILABLE)

8000LEAD 8000 SERIES MULTIMETER ANALOGUE LEAD SET 8500LEAD 8500 SERIES SCANNER LOW THERMAL LEAD SET

8000CARE3 3 YEAR CARE PLAN (WITH ANNUAL UKAS CERTIFICATION)

8000 SERIES PRESSURE MEASUREMENT MODULES (SEE WEBSITE FOR LIST) **TPA001 TO TPA018**

8000PRT PLATINUM RESISTANCE THERMOMETER

8000SPRT STANDARD PLATINUM RESISTANCE THERMOMETER

8000SCASE SOFT CARRY CASE 8000TCASE HARD TRANSIT CASE

ш \overline{Z} ⋖

0 S AUTOMATE CALIBRATION WITH PROCAL SOFTWARE SEE SOFTWARE BROREWOR FULL DETAILS

PROGRAPH MEASUREMENT ANALYSIS SOFTWARE

PROCAL PROFESSIONAL CALIBRATION SOFTWARE PC-SU

PROSITE ON-SITE DATABASE MANAGEMENT SOFTWARE FOR PROCAL

PROWEB WEB SERVICE DATA EXPORTER FOR PROCAL

PCT-SU PROCAL-TRACK LABORATORY MANAGEMENT SOFTWARE

EVALUATION VERSIONS OF ALL SOFTWARE PACKAGES ARE AVAILABLE FROM www.transmille.com



TRANSMILLE -

+1-802-846-7582

+1-802-863-8125

www.TransmilleCalibration.com